

PRODUCT INFORMATION

Tag C-Flag Tag CCR8 **Target**

CC-CKR-8;CCR-8;CDw198;CKRL1;CMKBR8;CMKBRL2;CY6;GPRCY6;TER1 Synonyms

Description Human CCR8 full length protein-synthetic nanodisc

Delivery In Stock **Uniprot ID** P51685 **Expression Host HEK293**

Protein Families Druggable Genome, GPCR, Transmembrane

Protein Pathways Chemokine signaling pathway, cytokine-cytokine receptor interaction

Molecular Weight The human full length CCR8 Protein has a MW of 40.7 kDa

Lyophilized from nanodisc solubilization buffer (20 mM Tris-HCl, 150 mM NaCl, pH 8.0). Normally 5% – 8% trehalose is added as protectants before lyophilization. Please see Certificate of Analysis for specific instructions of reconstitution. Formulation & Reconstitution

Store at -20°C to -80°C for 12 months in lyophilized form. After reconstitution, if not intended for use within a month, aliquot and store at -80°C (Avoid repeated freezing and thawing). Lyophilized proteins are shipped at ambient temperature. Storage & Shipping

proteins are shipped at ambient temperature.

A member of the beta chemokine receptor family, which is predicted to be a seven transmembrane protein similar to G protein-coupled receptors. Chemokines and their receptors are important for the migration of various cell types into the inflammatory sites. This receptor protein preferentially expresses in the thymus. I-309, thymus activation-regulated cytokine (TARC) and macrophage inflammatory protein-1 beta (MIP-1 beta) have been identified as ligands of this receptor. Studies of this receptor and its ligands suggested its role in regulation of monocyte chemotaxis and thymic cell apoptosis. More specifically, this receptor may contribute to the proper positioning of activated T cells within the antigenic challenge sites and specialized areas of lymphoid tissues. This gene is located at the chemokine receptor gene cluster region.

Email: info@dimabio.com Website: www.dimabio.com

Research use only Usage Unconjugated Conjugate

Background





ELISA assay to evaluate CCR8-Nanodisc 0.2μg Human CCR8-Nanodisc per well

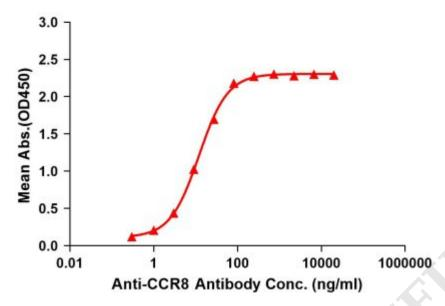


Figure 1. Elisa plates were pre-coated with Flag Tag CCR8-Nanodisc (0.2 μ g/per well). Serial diluted anti-CCR8 monoclonal antibody (BME100115) solutions were added, washed, and incubated with secondary antibody before Elisa reading. From above data, the EC50 for anti-CCR8 monoclonal antibody binding with CCR8-Nanodisc is 12.07ng/ml.

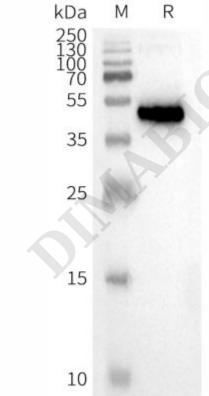
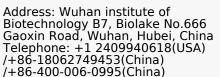


Figure 2. WB analysis of Human CCR8-Nanodisc with anti-CCR8 monoclonal antibody (BME100115) at $1\mu g/ml$, followed by Goat Anti-Human IgG HRP at 1/5000 dilution



Email: info@dimabio.com Website: www.dimabio.com





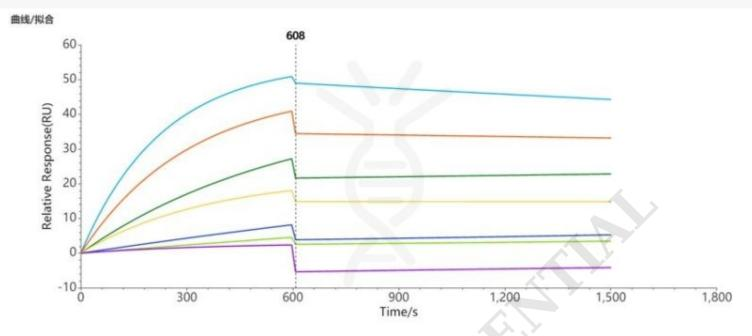
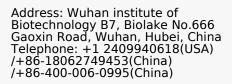


Figure 3. Human CCR8-Nanodisc can bind Anti-CCR8 antibody (BME100115) with an affinity constant of $1.408\,\mathrm{nM}$ as determined in a SPR assay.



Email: info@dimabio.com Website: www.dimabio.com

