

PRODUCT INFORMATION

IFNAR1 **Target**

Synonyms AVP;IFN-alpha-REC;IFNAR;IFNBR;IFRC

Recombinant Human IFNAR1 Protein with C-**Description**

terminal 6×His tag

Delivery In Stock **Uniprot ID** P17181 **HEK293 Expression Host** Tag C-6×His Tag

Molecular

Storage & Shipping

Background

IFNAR1(Lys28-Lys436) 6×His Tag Characterization

The protein has a predicted molecular mass of

48.0 kDa after removal of the signal peptide. The apparent molecular mass of IFNAR1-His is **Molecular Weight**

approximately 70-100 kDa due to glycosylation. The purity of the protein is greater than 90% as

determined by SDS-PAGE and Coomassie blue Purity

staining.

Lyophilized from sterile PBS, pH 7.4. Normally 5 % - 8% trehalose is added as protectants before lyophilization. Please see Certificate of Analysis Formulation & Reconstitution

for specific instructions of reconstitution. Store at -20°C to -80°C for 12 months in lyophilized form. After reconstitution, if not

intended for use within a month, aliquot and store

at -80°C (Avoid repeated freezing and thawing). Lyophilized proteins are shipped at ambient

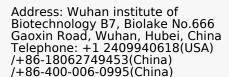
temperature.

The protein encoded by this gene is a type I membrane protein that forms one of the two chains of a receptor for interferons alpha and beta. Binding and activation of the receptor stimulates Janus protein kinases, which in turn phosphorylate several proteins, including STAT1 and STAT2. The protein belongs to the type II

cytokine receptor family and functions as an antiviral factor. [provided by RefSeq, Jul 2020]

Usage Research use only

Conjugate Unconjugated



Email: info@dimabio.com Website: www.dimabio.com








Figure 1. Human IFNAR1 Protein, His Tag on SDS-PAGE under reducing condition.

Human IFNAR1, His Tagged protein ELISA

0.1 μg of Human IFNAR1, His tagged protein per well

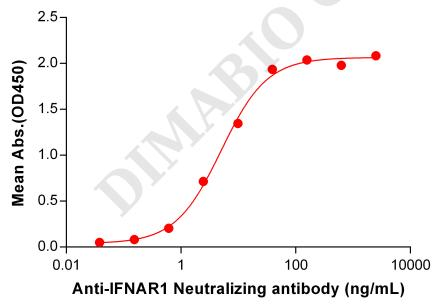


Figure 2. ELISA plate pre-coated by 1 μ g/mL (100 μ L/well) Human IFNAR1 Protein, His Tag (PME100958) can bind Anti-IFNAR1 Neutralizing antibody BME100117 in a linear range of 0.61–39.06 ng/mL.

Email: info@dimabio.com Website: www.dimabio.com

